

PARAGON CARE LIMITED (ASX: PGC)



PARAGON CARE





This presentation has been prepared by Paragon Care Limited (ACN 064 551 426) (Paragon) (ASX: PGC) is current at the date of the presentation, 17 November 2021. This presentation is for information purposes only and is not a prospectus, product disclosure statement or other offering document under Australian law or any other law (and will not be lodged with the Australian Securities & Investments Commission (ASIC) or any other foreign regulator) and may not be relied upon by any person in connection with on offer or sale of Paragon securities.

This presentation contains forward-looking statements relating to the operations of Paragon that are based on Paragon management's own current expectations, estimates and projections about matters relevant to Paragon's future financial performance which may ultimately prove to be materially incorrect. Indications of, and guidance or outlook on, future earnings or financial position or performance are forward-looking statements. Words such as "likely", "aims', "forward looking", "potential", "anticipates", "expects", "plans", "targets", "believes", "intends", "will", "may", "would", "could" and "estimates" and other similar expressions are intended to identify forward-looking statements.

References in the presentation to current assumptions, estimates and outcomes and forward-looking statements about current assumptions, estimates and outcomes, are based on internal business data and external sources and are uncertain given the nature of the industry, business risks, and other factors. Also, they may be affected by internal and external factors, known and unknown risks, uncertainties and other important factors beyond the control of Paragon that may have a material effect on future business performance and results. No assurance or guarantee is, or should be taken to be, given in relation to, and no reliance should be placed on, the future business performance or results of Paragon or the likelihood that the current assumptions, estimates or outcomes will be achieved. Current market conditions remain challenging with ongoing lockdowns and community transmission of COVID-19. All forward-looking statements are provided on the basis that the Australian vaccination roll out continues and COVID-19 restrictions ease towards the end of 2021.

This presentation does not purport to contain all of the information that an investor may require in evaluating a possible investment in Paragon.

While management has taken every effort to ensure the accuracy of the material in the presentation, the presentation is provided for information only and no representations or warranties (express or implied) are made as to, and no reliance should placed on, the accuracy or completeness of such information. To the maximum extent permitted by law, Paragon and its respective subsidiaries, interests in associates and jointly controlled operations and each of their directors, officers, management, employees and advisers expressly exclude and disclaim any liability (including, without limitation, any liability arising out of fault or negligence on the part of any person) in respect of anything done or not done, directly or indirectly, in reliance on the presentation or information contained in the presentation. This presentation should not be construed in any manner as a recommendation to any investor or potential investor or other reader of this communication. This information given in summary form does not purport to be complete and should be read in conjunction with previous ASX filings of each of Paragon, their half year reports and the audited annual report. Any arithmetic inconsistencies are due to rounding.

Any past performance information included in this presentation is given for illustrative purposes only and should not be relied upon as (and is not) a promise, representation, warranty or guarantee as to the past, present or an indication of future performance.

All forward-looking statements made in this presentation are based on information presently available to management and, except as required by law or regulation (including the ASX Listing Rules), Paragon does not assume any obligation to, nor does it represent that it will, update any forward-looking statements or any other information contained in this presentation. Nothing in this presentation constitutes investment advice and this presentation shall not constitute or form part of an offer to sell or the solicitation of any offer to buy any securities or otherwise engage in any investment activity under the Corporations Act 2001 (Cth) or any other law.

This presentation and its content is not intended to be relied upon as a forecast or advice to investors or potential investors and does not take into account an individual investor's investment objectives or financial situation. You should make your own enquiries and take your own advice in Australia and elsewhere (including financial, taxation and legal advice) before making an investment in Paragon's shares or in making a decision to hold or sell any shares you currently hold

LEADING RESELLER OF MEDICAL EQUIPMENT IN AUS & NZ ON BEHALF OF OVER 100 GLOBAL MANUFACTURERS




CORE EXPERTISE IN



ESTABLISHED RELATIONSHIPS ACROSS HEALTHCARE

ParagonCare Health Covered

GLOBAL MANUFACTURERS



KEY BRANDS



KEY CUSTOMERS

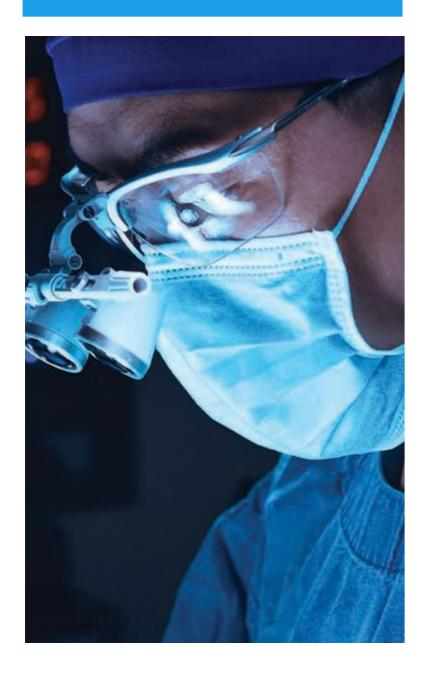


DIVERSIFIED PRODUCT OFFERING ACROSS FOUR PILLARS

DEVICES

EYE CARE ORTHOPAEDICS

36% FY21 rev



DIAGNOSTICS

BLOOD BANK LABORATORY

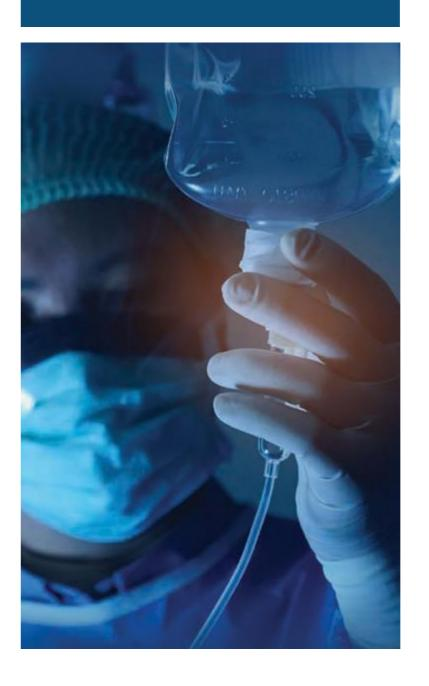
> 11% FY21 rev



CAPITAL & CONSUMABLES

UROLOGY, CRITICAL CARE NEONATAL, RADIOLOGY

45% FY21 rev



SERVICE & TECHNOLOGY

MANAGEMENT REPORTING MAINTENANCE

> 8% FY21 rev



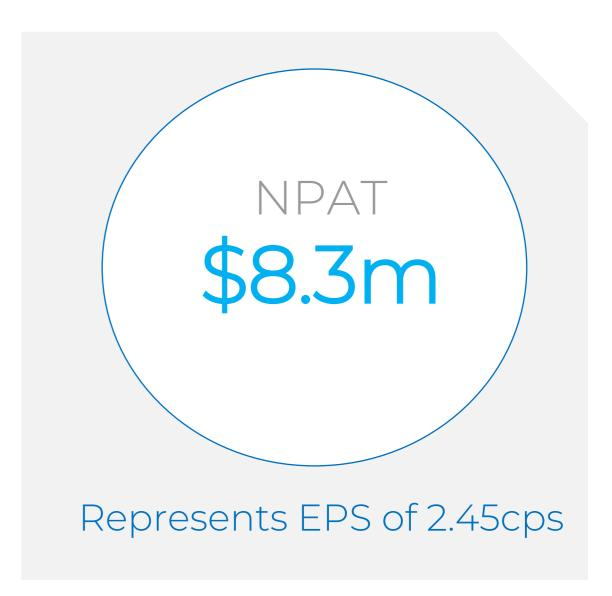
FY21 RESULTS: KEY HIGHLIGHTS







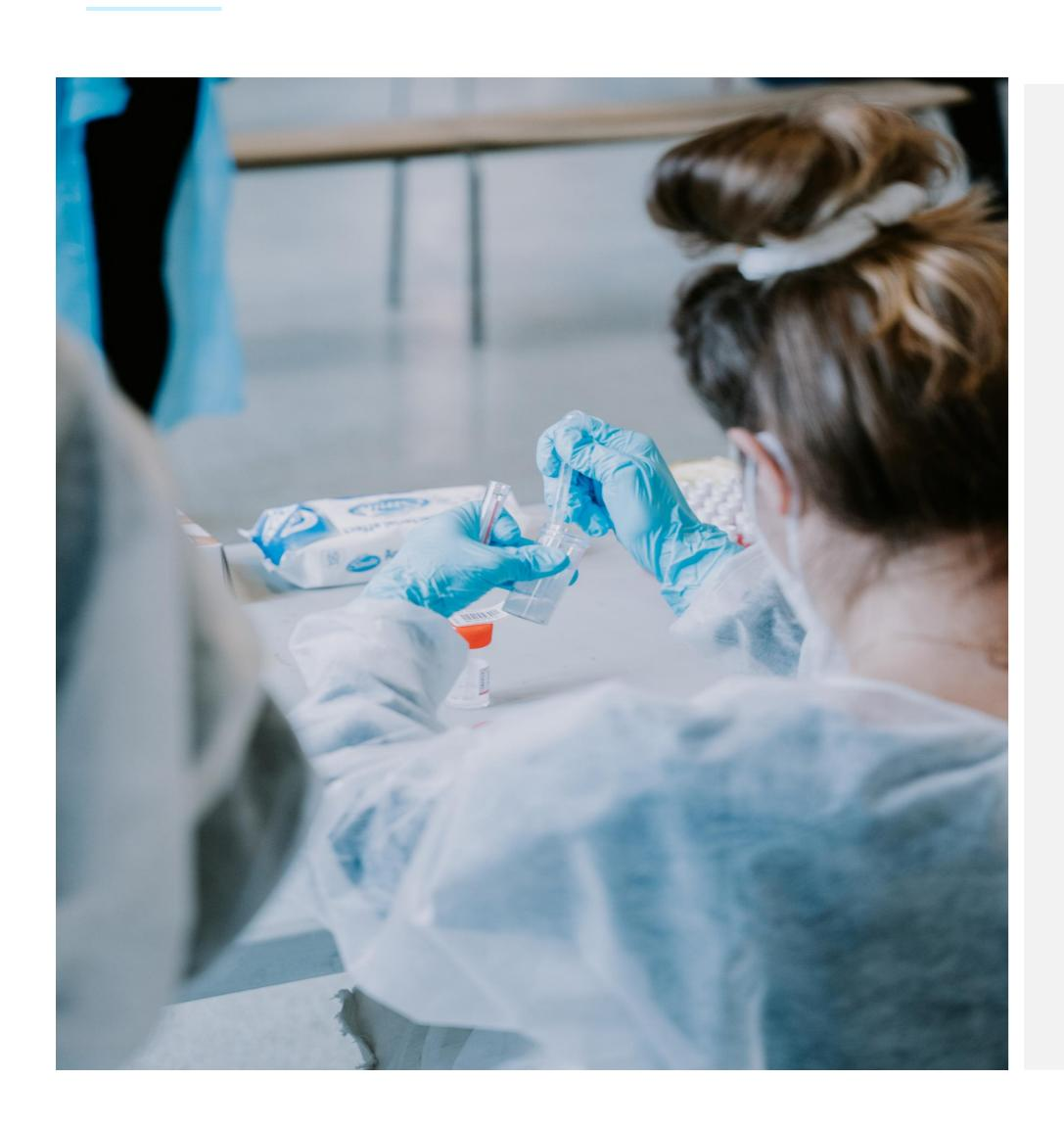






PARAGON CARE

FY22: ORGANIC GROWTH INITIATIVES



- We have a strong growth pipeline with 15 of the largest opportunities across the Group having the potential to increase sales by up to \$100M in a 3 5 year time frame.
- H2 FY22 gradual rebound from NSW, VIC & NZ lockdowns, specifically increased elective surgery cases in our Devices pillar
- As access to aged care facilities improves, Total Communications will return to its strong pre-COVID performance.
- Plans are progressing well to more than double manufacturing capacity in our world class proprietary blood reagent business which will facilitate the expansion of Immulab into China and other Asian markets.





CREATING A LEADING MEDICAL DISTRIBUTION BUSINESS ACROSS ASIA PACIFIC

SUMMARY OF MERGER

- Paragon Care and Quantum are highly complementary medical distribution businesses
- Under the Proposal, Paragon Care Ltd (ASX:PGC) will acquire 100% of the shares of Quantum Health Group Ltd (ASX:QTM) by scheme of arrangement
- Under the Proposal, QTM shareholders as a whole, will own approximately 43.8% of the merged entity
- The Proposal is subject to the fulfilment or waiver of certain conditions, including the Independent Expert Report concluding that the Scheme is in the best interests of Quantum Shareholders.
- There is no capital raising associated with the transaction.

INDICATIVE TIMETABLE

Event	Date
First Court Date	Mid Dec 2021
Dispatch of Scheme Booklet to	Late Dec 2021 or
QTM shareholders	early Jan 2022
Quantum Scheme meeting	Late Jan 2022
Second Court Date	Early Feb 2022
Lodge Court order with ASIC	Early Feb 2022
(Effective Date)	
Record Date	Mid Feb 2022
Implementation Date	Late Feb 2022





STRATEGIC RATIONALE FOR MERGER

Cross-Sell	• Cross-sell the combined product portfolio into the high growth Asia Pacific markets
Growth in Asia Pacific	• Enhance growth opportunities in Asia, particularly for Immulab, in Paragon Care's diagnostics pillar
New Suppliers	 Attract new suppliers through a larger distribution footprint and commitment to high levels of corporate governance in Asian markets
Strengthen Balance Sheet	 Strengthen balance sheet capacity and improved covenants through expanded earnings base which will enable additional opportunities for growth in the future. Net Debt/EBITDA improvement to less than 2x
Merger	 Merger is a nil premium transaction Merged entity expected to have a proforma FY21 EBITDA of \$37m (EV/EBITDA 6.5x)^{1.} - Significantly below industry averages for healthcare businesses
Synergies	• Significant synergies across Asia Pacific are expected based on strong collaboration and analysis between PGC and QTM, but none have been included in any financial numbers in this presentation
Revenue Diversification	 Implementation of the Scheme is expected to result in diversified revenue across product lines, customers and geographies
Recurring Revenue	 Merged entity anticipated to benefit from stronger recurring revenue streams through maintenance revenue

Notes: (1) Based on Enterprise Value/EBITDA using post transaction market capitalisation in slide 13 plus net debt as enterprise value. The proforma combined numbers for net debt and EBITDA are based on the published FY21 Annual Reports of Paragon Care and Quantum Health.





ESTABLISHED RELATIONSHIPS ACROSS HEALTHCARE

GLOBAL MANUFACTURERS





























LEADING BRANDS

























ASIA PACIFIC CUSTOMERS











Queensland Government





















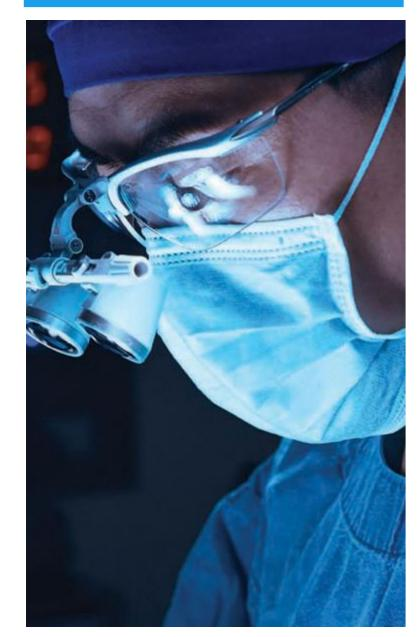


A FIVE PILLAR STRUCTURE

DEVICES

EYE CARE **ORTHOPAEDICS**

> 30% FY21 Rev*



DIAGNOSTICS

BLOOD BANK LABORATORY

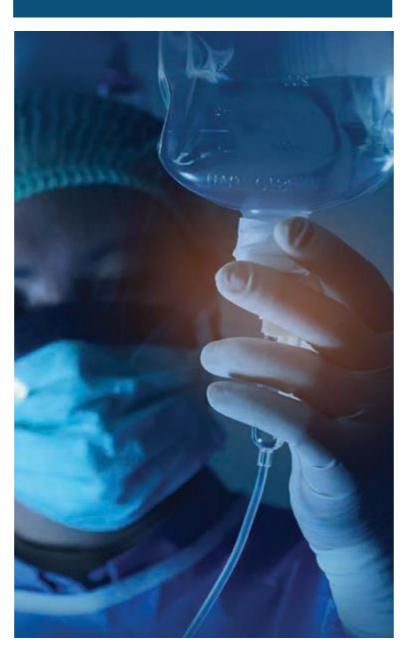
9% FY21 Rev*



CAPITAL & CONSUMABLES

UROLOGY, CRITICAL CARE NEONATAL, RADIOLOGY

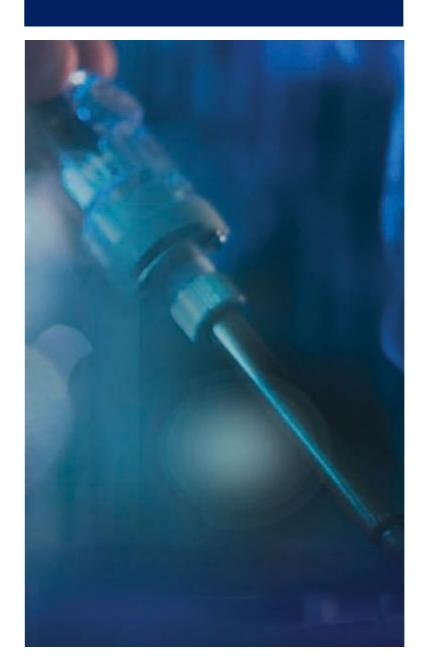
> 36% FY21 Rev*



SERVICE & TECHNOLOGY

MANAGEMENT REPORTING & MAINTENANCE

6% FY21 Rev*



QUANTUM HEALTH GROUP

MEDICAL IMAGING, **EQUIPMENT & SERVICES**

> 19% FY21 Rev*



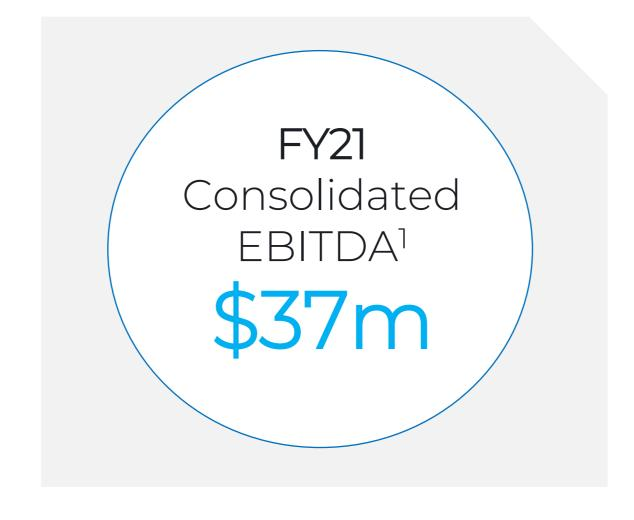
^{*} Proforma numbers based on FY21 Annual Reports of Paragon Care and Quantum Health

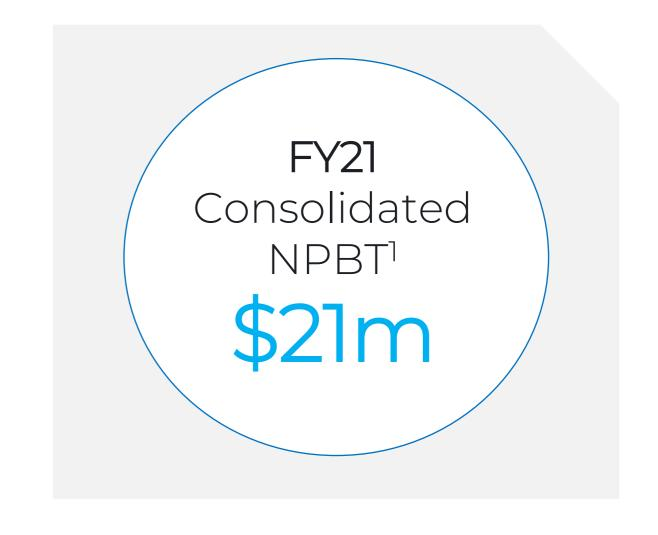


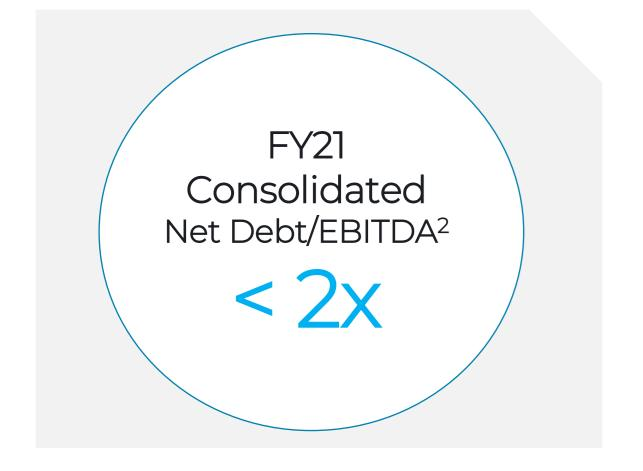


CONSOLIDATED FY21 METRICS (Pre-Synergies)













SIGNIFICANT MARKET OPPORTUNITY FOR MERGED ENTITY



A rise in surgical procedures is increasing the expenditure on medical devices, driving hospitals to seek higher quality products and better value for money outcomes

A RISE IN SURGICAL PROCEDURES ...

INCREASED EXPENDITURE ON MEDICAL DEVICES..

GROWING NUMBER OF SURGICAL PROCEDURES IN PUBLIC & PRIVATE HOSPITALS



2.7m¹
SURGICAL PROCEDURES PER ANNUM

24%OF ALL SEPERATIONS

AUSTRALIAN MEDICAL DEVICES MARKET IS SIGNFICIANT AND GROWING



>>

\$9.5BN³

4.6%

MEDICAL DEVICE MARKET SIZE IN AUS GROWTH PER ANNUM (5 YR CAGR)

AN INCREASE IN OPERATING ROOM TURNOVER RESULTING FROM DECLINING LENGTH OF STAY



2.7 DAYS²

AVERAGE LENGTH OF STAY FOR ADMITTED PATIENTS IS ...

-0.9%²

GROWTH PER ANNUM (4 YR CAGR)

SPEND ON MEDICAL DEVICES IN ASIA-PACIFIC IS FORECAST TO GROW RAPIDLY



APAC MEDICAL
DEVICE MARKET SIZE

6.8%⁷

GROWTH PER ANNUM (5 YR CAGR)





CORPORATE OVERVIEW POST TRANSACTION

	PGC	QTM	Pro Forma Combined Group
Number of shares (m) ²	351.40	1,128.31	625.58
Market capitalisation (m)	\$101.2	\$79.0	\$180.2
Pre Merger Market Capitalisation (%)	56%	44%	100%
FY21 Revenue (\$m) ³	\$236m	\$55m	\$291m
FY21 Net Profit Before Tax (\$m) ³	\$12m	\$9m	\$21m
FY21 Employees	423	178	601

Major Shareholders (as at 3 Nov 2021) ⁴	
Board, Management &	29.1%
Vendors	
China Pioneer	8.4%
Realm Group Pty Ltd	4.2%
First Samuel Limited	3.9%
Other shareholders	54.4%
Total number of shareholders	7,187



Shane Tanner

Chairman

P: 1300 369 559

E: shane.tanner@paragoncare.com.au

Stephen Munday

Chief Financial Officer

P: 1 300 369 559

E: stephen.munday@paragoncare.com.au

THANK YOU

